
SIGNAGE Building Identification Sign Type

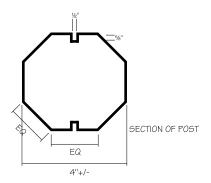
While Building Identification Signs do not require highly reflective materials, they should be designed with maximum contrast between the letter forms and the background for improved readability.


One-or two-sided, nonilluminated Building Identification Sign

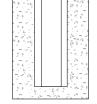
Painted aluminum post and panel with vinyl copy and graphics. The facility's street address number is located on the bottom right corner of the sign face.


Typeface (Penumbra 450/750)





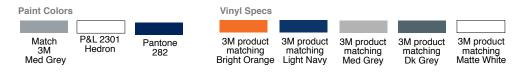






Scale: 1" = 1'

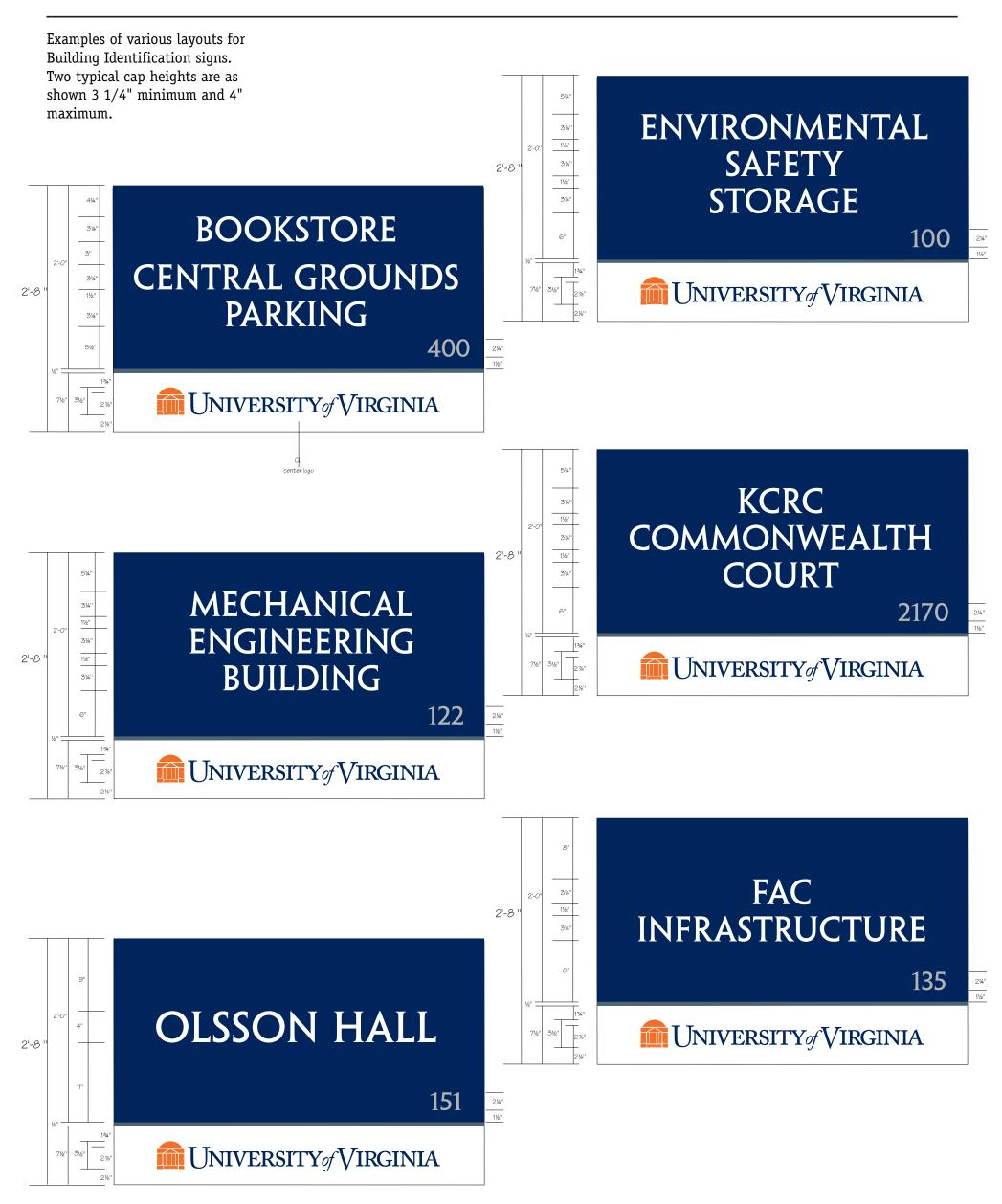




Page 11



SIGNAGE Building Identification Sign Type (Various)



BUILDING IDENTIFICATION
SIGN TYPE (VARIOUS)Sign Type
Bl.1b




Page 12




SIGNAGE

Parking Garage ID Sign Type



FABRICATOR NOTES: • POSTS TO BE EMBEDDED IN CONCRETE.

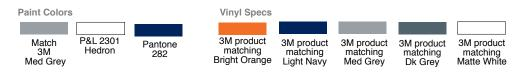
shown.



Scale: 1" = 1'







Page 13

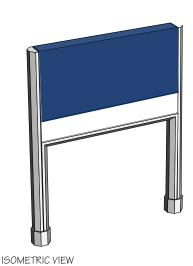


SIGNAGE Building Identification Sign Type for Health Sciences Center

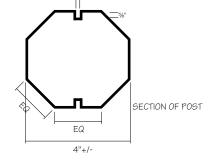
Building Identification Signs for Health Sciences Center require internal illumination, and should be designed to light up after dark. One-or two sided, internally illuminated sign with painted aluminum posts and panels. Internally illuminated copy and graphics are to be cutout and

graphics are to be cutout and push-through white acrylic. Footer of sign is to be nonilluminated with vinyl applied copy and graphics.

Typeface (Pennumbra 450/750)



FOR REFERENCE ONLY





Scale: 3/4" = 1'

BUILDING ID SIGN TYPE



Paint Colors





3M product matching Med Grey 3M product matching Light Navy

Page 23

